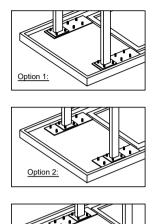
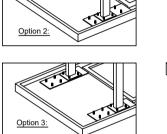
## PARTS AND HARDWARE

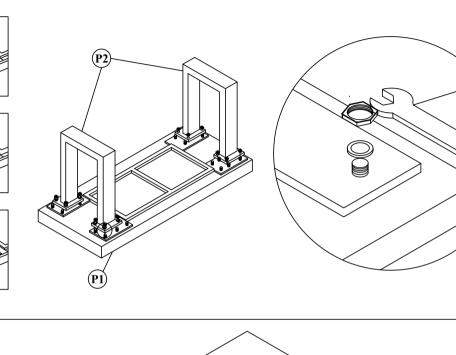
**STEP 1.** Metal legs can install with concrete top 3 options as below:

## PARTS LIST

No.	DESCRIPTION	IMAGE	Q'TY
P1	CONCRETE TOP		01
P2	METAL LEG	Ű	02







HI

## 

HARDWARE LIST	Option 3:	PI	
No. DESCRIPTION IMAGE Q'TY		$\bigcirc$	
H1 SPANNER 01	STEP 2.		
CAUTION: Item is heavy. Assembly should be performed by four people.			